

POWER TRANSFORMER PC MOUNT: SPLIT PACK

FS48-023

Description:

The FS48-023 is a dual primary and dual secondary, split bobbin design which operates with either a parallel input of 115V or a series input of 230V. The output voltage will be either 48.0V with a center-tap under a 0.023A load with the secondaries wired in series, or 24.0V under a 0.046A load with the secondaries wired in parallel. The split bobbin design eliminates the need for costly electrostatic shielding.

Electrical Specifications (@25C)

1. Maximum Power: 1.1VA

2. Primary: Series: 230V; Parallel: 115V

3. Secondary: Series: 48.0V CT@ 0.023A; Parallel: 24.0V @ 0.046A

4. Voltage Regulation: 25% TYP @ full load to no load

5. Temperature Rise: 25C TYP6. Hipot tested 100% at 2500 VRMS

Construction:

Three flange bobbin construction with primaries and secondaries wound side by side for low capacitive coupling.

Agency File:

UL: File E53148, UL 5085-2 (506), Class B General Purpose Transformer, cUL: File E53148, UL 5085-2 (506), Class B General Purpose Transformer, Canadian Use (CSA 22.2, No.66.2-06)

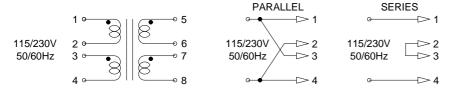
This model is also available in Class 3, UL 5085-3 (1585) version as FS48-023-C2



Dimensions: Units in inc							cnes.	
Η	W	L	Α	В	С	D	Е	F
ი 937	1 125	1 375	0.250	0.250	1 200	0.041	0.020	0 234

Weight: 0.17 lbs


Schematic:

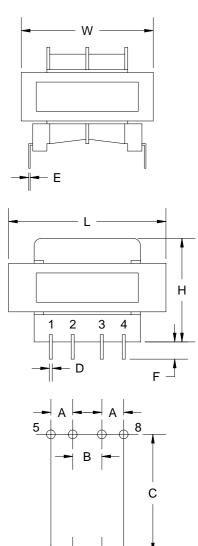


RoHS Compliance: As of manufacturing date February 2005, all standard products meet the requirements of 2002/95/EC, known as the RoHS initiative.

As of April 7, 2008, UL standards 506 and 1585 will be migrated to UL 5085-2 and 5085-3, respectably.

* Upon printing, this document is considered "uncontrolled". Please contact Triad Magnetics' website for the most current version.





Board Layout

0.06" DIAMETER

HOLE

Web: www.TriadMagnetics.com Phone 951-277-0757 Fax 951-277-2757

22520B Temescal Canyon Road Corona, California 92883

Publish Date: April 11, 2008